


G-1835-LM36W



Information

- Wall-mount spout and handle installation
- Aerated Flow Rate ~1.2 gpm @60 psi
- 7-1/2" spout reach
- Drain assembly not included
- Optional Matching Decorative Trap G-9971
- Handle may be installed on left or right of spout
- · Optional extension kit
- ADA

Finishes



Gold



Gold



Black™



24K Polished 24K Brushed Architectural Matte Black Olive Bronze





Polished Chrome



Polished Nickel



SteeInox® (Satin Nickel)



Architectural White





Product Features

- Wall-mount spout and handle installation
- Aerated flow rate ~2.2 gpm @60 psi
- 7-1/2" spout reach
- Handle may be installed on left or right of spout
- Drain assembly not included

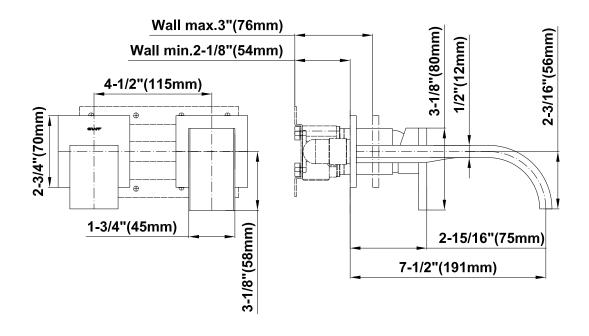
Available Finishes

- Polished Chrome G-1835-LM36W-PC
- Steelnox G-1835-LM36W-SN
- Unfinished Brass*
 G-1835-LM36W-UB
- Polished Nickel G-1835-LM36W-PN
- Olive Bronze*
 G-1835-LM36W-OB
- Gold*
 G-1835-LM36W-AU
- Brushed Gold*
 G-1835-LM36 BAU

Warranty

Limited lifetime warranty

For complete warranty information go to https://www.graff-faucets.com/en/info/faqs



^{*}Special order - call for availability





Finishes



Gold



Gold



Black™



24K Polished 24K Brushed Architectural Matte Black Olive Bronze





Polished Chrome



Polished Nickel



SteeInox® (Satin Nickel)



Architectural White



Product Features

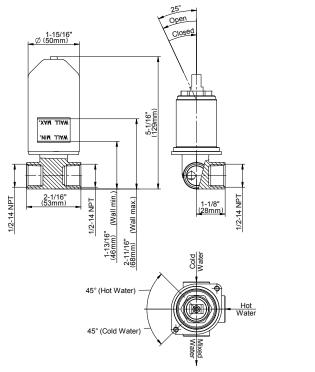
GPM depends on trim

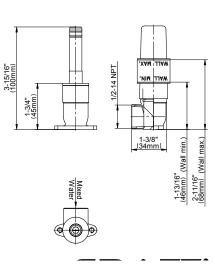
Warranty

• Limited lifetime warranty

For complete warranty information go to https://www.graff-faucets.com/en-nam/warranty










G-1835-LM36W



Information

- Wall-mount spout and handle installation
- Aerated Flow Rate ~1.2 gpm @60 psi
- 7-1/2" spout reach
- Drain assembly not included
- Optional Matching Decorative Trap G-9971
- Handle may be installed on left or right of spout
- · Optional extension kit
- ADA

Finishes



Gold



Gold



Black™



24K Polished 24K Brushed Architectural Matte Black Olive Bronze





Polished Chrome



Polished Nickel



SteeInox® (Satin Nickel)



Architectural White





Product Features

- Wall-mount spout and handle installation
- Aerated flow rate ~2.2 gpm @60 psi
- 7-1/2" spout reach
- Handle may be installed on left or right of spout
- · Drain assembly not included

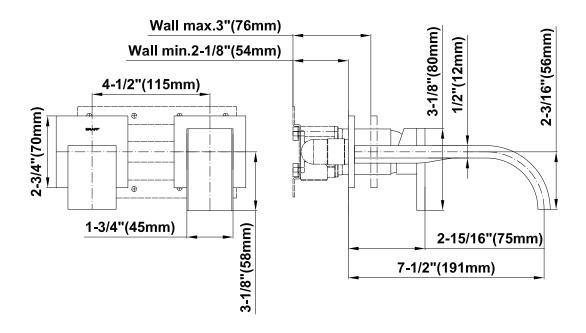
Available Finishes

- Polished Chrome G-1835-LM36W-PC
- Steelnox G-1835-LM36W-SN
- Unfinished Brass* G-1835-LM36W-UB
- Polished Nickel G-1835-LM36W-PN
- Olive Bronze*
 G-1835-LM36W-OB
- Gold*
 G-1835-LM36W-AU
- Brushed Gold*
 G-1835-LM36 BAU

Warranty

Limited lifetime warranty

For complete warranty information go to https://www.graff-faucets.com/en/info/faqs



^{*}Special order - call for availability